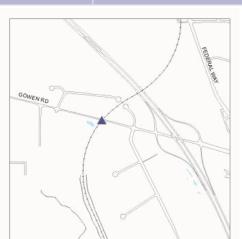
Bridges Program

Major Bridges

Gowen Rd Bridge #2110, W/O I-84 Replace bridge #2110 over the UPRR tracks as part of ACHD's Bridge Maintenance Program.

Project Manager	Brian McCarthy	Commission District	1
Project #:		City of Project:	В
GIS #:	M-MA212-01	School District:	BSD
Programming (in \$1	1,000s)		

Programming (in \$1,000s)						
Phase	FY 2020	FY 2021	Total Budget	Total Project		
Concept Design(700)	\$0	\$0	\$0	\$0		
Professional Services(705)	\$90,000	\$0	\$90,000	\$197,000		
Title Search(701)	\$0	\$0	\$0	\$3,000		
Appraisals(702)	\$10,000	\$0	\$10,000	\$10,000		
R/W Acquisitions(703)	\$350,000	\$0	\$350,000	\$350,000		
Survey(704)	\$0	\$0	\$0	\$0		
Construction(740)	\$0	\$0	\$0	\$6,361,000		
Construction Eng.(707)	\$0	\$0	\$0	\$100,000		
Utility Services(730)	\$0	\$0	\$0	\$0		
Material - Signal(524)	\$0	\$0	\$0	\$10,000		
Legal Fees(706)	\$0	\$0	\$0	\$0		
Total	\$450,000	\$0	\$450,000	\$7,031,000		
Project Revenue/ Rescheduled	\$50,000	\$0				



300003

300009

Project ID:

Design Year(s)	2019-2020
Right-of-Way Year(s)	2020
Construction Year(s)	2023
Sub-Projects	200003
Funding Type:	HB312
Total Outside Funding:	\$0

Pierce Park Ln Bridge #2029, at Hill Rd

Replace bridge #2029 over the Farmers Union Canal on Pierce Park Ln as part of ACHD's Bridge Maintenance Program. Includes reconstruction of the intersection to the 2016 CIP configuration.

Project Manag	er Brian McCarthy	Commission District	3
Project #:		City of Project:	В
GIS #:	M-MA215-02	School District:	BSD

Programming	(in \$1,000s)	
-------------	---------------	--

Funds

Phase	FY 2020	FY 2021	Total Budget	Total Project
Concept Design(700)	\$0	\$0	\$0	\$0
Professional Services(705)	\$0	\$335,000	\$335,000	\$335,000
Title Search(701)	\$0	\$1,000	\$1,000	\$1,000
Appraisals(702)	\$0	\$6,000	\$6,000	\$6,000
R/W Acquisitions(703)	\$0	\$0	\$0	\$140,000
Survey(704)	\$0	\$0	\$0	\$0
Construction(740)	\$0	\$0	\$0	\$1,773,000
Construction Eng.(707)	\$0	\$0	\$0	\$20,000
Utility Services(730)	\$0	\$0	\$0	\$0
Material - Signal(524)	\$0	\$0	\$0	\$0
Legal Fees(706)	\$0	\$0	\$0	\$0
Total	\$0	\$342,000	\$342,000	\$2,275,000
Project Revenue/ Rescheduled Funds	\$0	\$0		

PERGE PARKIN

Design Year(s)	2021
Right-of-Way Year(s)	2022
Construction Year(s)	2024
Sub-Projects	102890,200009,2005 73
Funding Type:	Standard
Total Outside Funding:	\$0

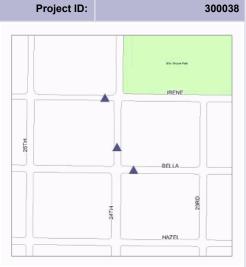
24th St Road and Bridge Projects Replace bridges #1466 on Irene St, #1467 on 24th St, and #1468 or

Replace bridges #1466 on Irene St, #1467 on 24th St, and #1468 on Bella St over the Boise City Canal as part of ACHD's Bridge Maintenance Program.

Project Manager	David Rader	Commission District	3
Project #:		City of Project:	В
GIS #:	M-RD219-01	School District:	BSD
	* 4.000 \		

Programmi	i ng (in	\$1,000s)

1 10gramming (iii \$ 1,0000)					
Phase	FY 2020	FY 2021	Total Budget	Total Project	
Concept Design(700)	\$0	\$0	\$0	\$0	
Professional Services(705)	\$5,000	\$0	\$5,000	\$52,000	
Title Search(701)	\$0	\$0	\$0	\$1,000	
Appraisals(702)	\$0	\$0	\$0	\$0	
R/W Acquisitions(703)	\$12,000	\$0	\$12,000	\$13,000	
Survey(704)	\$0	\$0	\$0	\$0	
Construction(740)	\$0	\$0	\$0	\$1,152,000	
Construction Eng.(707)	\$0	\$0	\$0	\$21,000	
Utility Services(730)	\$0	\$0	\$0	\$4,000	
Material - Signal(524)	\$0	\$0	\$0	\$0	
Legal Fees(706)	\$0	\$0	\$0	\$0	
Total	\$17,000	\$0	\$17,000	\$1,243,000	
Project Revenue/ Rescheduled Funds	\$0	\$0			



Right-of-Way Year(s)	2020
Construction Year(s)	2022
Sub-Projects	101420,102820,2000 39,200056
Funding Type:	Standard
Total Outside Funding:	\$0

2019

300054

Design Year(s)

Project ID:

26th St Bridge #1321, 160' S/O Hill Rd

Replace bridge #1321 over the Boise City Canal on 26th St as part of ACHD's Bridge Maintenance Program. Includes sidewalk connection on the west side to Hill Rd.

Project Manager	David Rader	Commission District	3
Project #:		City of Project:	В
GIS #:	M-MI217-06	School District:	BSD

Programming (in \$1,000s)

Phase	FY 2020	FY 2021	Total Budget	Total Project
Concept Design(700)	\$0	\$0	\$0	\$0
Professional Services(705)	\$0	\$59,000	\$59,000	\$59,000
Title Search(701)	\$0	\$1,000	\$1,000	\$1,000
Appraisals(702)	\$0	\$0	\$0	\$0
R/W Acquisitions(703)	\$0	\$0	\$0	\$7,000
Survey(704)	\$0	\$0	\$0	\$0
Construction(740)	\$0	\$0	\$0	\$330,000
Construction Eng.(707)	\$0	\$0	\$0	\$5,000
Utility Services(730)	\$0	\$0	\$0	\$1,000
Material - Signal(524)	\$0	\$0	\$0	\$0
Legal Fees(706)	\$0	\$0	\$0	\$0
Total	\$0	\$60,000	\$60,000	\$403,000
Project Revenue/ Rescheduled Funds	\$0	\$0		

SPRING MOUNTAIN NEFF BELLOMY SMITH HER SPRING MOUNTAIN NORTH MOUNTAIN OMPLISO OMPLISO

)	Design Year(s)	2021
)	Right-of-Way Year(s)	2022
)	Construction Year(s)	2023
)	Sub-Projects	200055
)		
)		
)	Funding Type:	Standard
	Total Outside Funding:	\$0

32nd St Bridge #1308, 50' S/O Hill Rd

Replace bridge #1308 over the Boise City Canal on 32nd St as part of ACHD's Bridge Maintenance Program.

Project Manager	Seth Jarsky	Commission District	3
Project #:		City of Project:	В
GIS #:	M-MI215-18	School District:	BSD

Programming (in \$1,000s)

Phase	FY 2020	FY 2021	Total Budget	Total Project
Concept Design(700)	\$0	\$0	\$0	\$0
Professional Services(705)	\$0	\$1,000	\$1,000	\$27,000
Title Search(701)	\$0	\$0	\$0	\$0
Appraisals(702)	\$0	\$0	\$0	\$0
R/W Acquisitions(703)	\$0	\$0	\$0	\$0
Survey(704)	\$0	\$10,000	\$10,000	\$10,000
Construction(740)	\$0	\$239,000	\$239,000	\$239,000
Construction Eng.(707)	\$0	\$2,000	\$2,000	\$2,000
Utility Services(730)	\$0	\$0	\$0	\$0
Material - Signal(524)	\$0	\$0	\$0	\$0
Legal Fees(706)	\$0	\$0	\$0	\$0
Total	\$0	\$252,000	\$252,000	\$278,000
Project Revenue/ Rescheduled	\$0	\$0		



300037

300036

Project ID:

Design Year(s)	2019
Right-of-Way Year(s)	2019
Construction Year(s)	2021
Sub-Projects	200038
Funding Type:	Standard
Total Outside Funding:	\$0

33rd St Bridge #1318, 20' S/O Forsythia St

Replace bridge #1318 over the Boise City Canal on 33rd St as part of ACHD's Bridge Maintenance Program.

Project Manager	Seth Jarsky	Commission District	3
Project #:		City of Project:	В
GIS #:	M-MI215-17	School District:	BSD

Programming (in \$1,000s)

Funds

Frogramming (m \$1,000s)					
Phase	FY 2020	FY 2021	Total Budget	Total Project	
Concept Design(700)	\$0	\$0	\$0	\$0	
Professional Services(705)	\$0	\$1,000	\$1,000	\$27,000	
Title Search(701)	\$0	\$0	\$0	\$0	
Appraisals(702)	\$0	\$0	\$0	\$0	
R/W Acquisitions(703)	\$0	\$0	\$0	\$0	
Survey(704)	\$0	\$10,000	\$10,000	\$10,000	
Construction(740)	\$0	\$270,000	\$270,000	\$270,000	
Construction Eng.(707)	\$0	\$15,000	\$15,000	\$15,000	
Utility Services(730)	\$0	\$0	\$0	\$0	
Material - Signal(524)	\$0	\$0	\$0	\$0	
Legal Fees(706)	\$0	\$0	\$0	\$0	
Total	\$0	\$296,000	\$296,000	\$322,000	
Project Revenue/ Rescheduled Funds	\$0	\$0			



Design Year(s)	2019
Right-of-Way Year(s)	2019
Construction Year(s)	2021
Sub-Projects	200037
Funding Type:	Standard
Total Outside Funding:	\$0

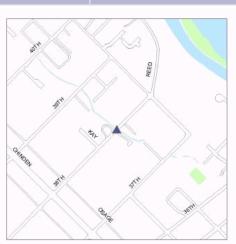
38th St Bridge #1440, 0.2 miles N/O Chinden Blvd

Replace bridge #1440 over the Thurman Mill Canal on 38th St as part of ACHD's Bridge Maintenance Program.

Project Manager	Chris Dayley	Commission District	2
Project #:		City of Project:	G
GIS #:	M-MI216-12	School District:	BSD

Programming (in \$1,000s)

Phase	FY 2020	FY 2021	Total Budget	Total Project	
Concept Design(700)	\$0	\$0	\$0	\$0	
Professional Services(705)	\$5,000	\$0	\$5,000	\$29,000	
Title Search(701)	\$0	\$0	\$0	\$1,000	
Appraisals(702)	\$0	\$0	\$0	\$0	
R/W Acquisitions(703)	\$0	\$0	\$0	\$0	
Survey(704)	\$0	\$0	\$0	\$0	
Construction(740)	\$0	\$237,000	\$237,000	\$237,000	
Construction Eng.(707)	\$0	\$11,000	\$11,000	\$11,000	
Utility Services(730)	\$0	\$3,000	\$3,000	\$3,000	
Material - Signal(524)	\$0	\$0	\$0	\$0	
Legal Fees(706)	\$0	\$0	\$0	\$0	
Total	\$5,000	\$251,000	\$256,000	\$281,000	
Project Revenue/ Rescheduled	\$0	\$0			



300046

300040

Project ID:

Design Year(s)	2019-2020
Right-of-Way Year(s)	2019
Construction Year(s)	2021
Sub-Projects	200047
Funding Type:	Standard
Total Outside Funding:	\$0

41st St Bridge #1437, 600' N/O Chinden Blvd

Replace bridge #1437 over the Thurman Mill Canal on 41st St as part of ACHD's Bridge Maintenance Program. In-house design.

Project Manager	Jason Tugby	Commission District	2
Project #:		City of Project:	G
GIS #:	M-MI216-02	School District:	BSD

Programming (in \$1,000s)

Funds

Phase	FY 2020	FY 2021	Total Budget	Total Project
Concept Design(700)	\$0	\$0	\$0	\$0
Professional Services(705)	\$0	\$0	\$0	\$0
Title Search(701)	\$0	\$0	\$0	\$0
Appraisals(702)	\$0	\$0	\$0	\$0
R/W Acquisitions(703)	\$0	\$0	\$0	\$4,000
Survey(704)	\$0	\$0	\$0	\$0
Construction(740)	\$0	\$102,000	\$102,000	\$102,000
Construction Eng.(707)	\$0	\$0	\$0	\$0
Utility Services(730)	\$0	\$3,000	\$3,000	\$5,000
Material - Signal(524)	\$0	\$0	\$0	\$0
Legal Fees(706)	\$0	\$0	\$0	\$0
Total	\$0	\$105,000	\$105,000	\$111,000
Project Revenue/ Rescheduled Funds	\$0	\$0		

			TO NAME
	ye teasest	Ethoday	100
1	NE TOURS		
Garden Contraction of the Contra	//		
clarite sie			
		MITH	
	CHADER		aget.)

Design Year(s)	2018
Right-of-Way Year(s)	2019
Construction Year(s)	2021
Sub-Projects	200041
Funding Type:	Standard
Total Outside Funding:	\$0

44th St Bridge #1433, 0.1 miles N/O Chinden Blvd

Replace bridge #1433 over the Thurman Mill Canal on 44th St as part of ACHD's Bridge Maintenance Program. In-house design.

Project Manager	Jason Tugby	Commission District	2
Project #:		City of Project:	G
GIS #:	M-MI215-05	School District:	BSD

Programming (in \$1,000s)

r rogramming (m \$1,0000)				
Phase	FY 2020	FY 2021	Total Budget	Total Project
Concept Design(700)	\$0	\$0	\$0	\$0
Professional Services(705)	\$0	\$0	\$0	\$0
Title Search(701)	\$0	\$0	\$0	\$1,000
Appraisals(702)	\$0	\$0	\$0	\$0
R/W Acquisitions(703)	\$0	\$0	\$0	\$0
Survey(704)	\$0	\$0	\$0	\$0
Construction(740)	\$0	\$175,000	\$175,000	\$175,000
Construction Eng.(707)	\$0	\$0	\$0	\$0
Utility Services(730)	\$0	\$0	\$0	\$0
Material - Signal(524)	\$0	\$0	\$0	\$0
Legal Fees(706)	\$0	\$0	\$0	\$0
Total	\$0	\$175,000	\$175,000	\$176,000
Project Revenue/ Rescheduled Funds	\$0	\$0		



Project ID:

Design Year(s)	2019
Right-of-Way Year(s)	2019
Construction Year(s)	2021
Sub-Projects	200029
Funding Type:	Standard
Total Outside Funding:	\$0

45th St Bridge #1432, 500' N/O Chinden Blvd

Replace bridge #1432 over the Thurman Mill Canal on 45th St as part of ACHD's Bridge Maintenance Program. In-house design.

Project Manager	Jason Tugby	Commission District	2
Project #:		City of Project:	G
GIS #:	M-MI215-06	School District:	BSD

Programming (in \$1,000s)

rrogramming (mr \$1,0000)				
Phase	FY 2020	FY 2021	Total Budget	Total Project
Concept Design(700)	\$0	\$0	\$0	\$0
Professional Services(705)	\$0	\$0	\$0	\$0
Title Search(701)	\$0	\$0	\$0	\$1,000
Appraisals(702)	\$0	\$0	\$0	\$0
R/W Acquisitions(703)	\$0	\$0	\$0	\$0
Survey(704)	\$0	\$0	\$0	\$0
Construction(740)	\$0	\$130,000	\$130,000	\$130,000
Construction Eng.(707)	\$0	\$0	\$0	\$0
Utility Services(730)	\$0	\$0	\$0	\$2,000
Material - Signal(524)	\$0	\$0	\$0	\$0
Legal Fees(706)	\$0	\$0	\$0	\$0
Total	\$0	\$130,000	\$130,000	\$133,000
Project Revenue/ Rescheduled Funds	\$0	\$0		

Project iD:	

300029

300028



Design Year(s)	2019
Right-of-Way Year(s)	2019
Construction Year(s)	2022
Sub-Projects	200030
Funding Type:	Standard
Total Outside Funding:	\$0

Bridge Preven	tative Maintena	ance (2020)					Project ID:		300042	
	•	ing of specified brid enance Program.	lges. Locations	to be identifie	ed as	3				
Project Manag	er	Dale Kuperus	Commission	District						
Project #:			City of Project	t:		TBD	SPECIFIC LOCATIONS TO			
GIS #:		M-MI216-08	School Distric	ct:			BE DE		The state of the s	
Programming	(in \$1,000s)						<i>DL DL</i>		VIIIVED	
Phase		FY 2020	FY 2021	Total Budg	jet	Total Project				
Concept Design(7	700)	\$0	\$0		\$0	\$0				
Professional Serv	vices(705)	\$0	\$0		\$0	\$0				
Title Search(701)		\$0	\$0		\$0	\$0				
Appraisals(702)		\$0	\$0		\$0	\$0				
R/W Acquisitions	(703)	\$0	\$0		\$0	\$0				
Survey(704)		\$0	\$0		\$0	\$0	Design Yea	ar(s)	N/A	
Construction(740)	\$50,000	\$0	\$50,	,000	\$50,000	Right-of-Way Yea	ar(s)	N/A	
Construction Eng	.(707)	\$0	\$0		\$0	\$0	Construction Yea	ar(s)	2020	
Utility Services(73	30)	\$0	\$0		\$0	\$0	Sub-Proje	ects	200043	
Material - Signal(524)	\$0	\$0		\$0	\$0				
Legal Fees(706)		\$0	\$0		\$0	\$0				
Total		\$50,000	\$0	\$50,	,000	\$50,000	Funding Ty	ype:	Standard	
Project Revenue/ Funds	Rescheduled	\$0	\$0				Total Outside Fund	ling:	\$0	

Bridge Preventative Mair	itenance (2021)				Project ID:	300043	
Bridge deck overlay and part of ACHD's Bridge Ma	• .	dges. Locations	to be identified a	s			
Project Manager	Dale Kuperus	Commission	District				
Project #:		City of Project	t:	TBD	SPECIFIC LOC	CATIONS TO	
GIS #:	M-MI216-09	School Distri	ct:		BE DETER	the last triangle to the common and	
Programming (in \$1,000s	s)				52 52 12		
Phase	FY 2020	FY 2021	Total Budget	Total Project			
Concept Design(700)	\$0	\$0	\$0	\$0			
Professional Services(705)	\$0	\$0	\$0	\$0			
Title Search(701)	\$0	\$0	\$0	\$0			
Appraisals(702)	\$0	\$0	\$0	\$0			
R/W Acquisitions(703)	\$0	\$0	\$0	\$0			
Survey(704)	\$0	\$0	\$0	\$0	Design Year(s)	N/A	
Construction(740)	\$0	\$100,000	\$100,000	\$100,000	Right-of-Way Year(s)	N/A	
Construction Eng.(707)	\$0	\$0	\$0	\$0	Construction Year(s)	2021	
Utility Services(730)	\$0	\$0	\$0	\$0	Sub-Projects	200044	
Material - Signal(524)	\$0	\$0	\$0	\$0			
Legal Fees(706)	\$0	\$0	\$0	\$0			
Total	\$0	\$100,000	\$100,000	\$100,000	Funding Type:	Standard	
Project Revenue/ Reschedule Funds	ed \$0	\$0			Total Outside Funding:	\$0	

Bryson Ave Bridge #1134, 750' N/O Fairview Ave

Replace bridge #1134 over the South Slough on Bryson Ave as part of ACHD's Bridge Maintenance Program.

Project Manager	Chris Dayley	Commission District	2
Project #:		City of Project:	В
GIS #:	M-MI218-05	School District:	WASD

Programming (in \$1,000s)

Frogramming (iii \$1,0005)					
Phase	FY 2020	FY 2021	Total Budget	Total Project	
Concept Design(700)	\$0	\$0	\$0	\$0	
Professional Services(705)	\$0	\$0	\$0	\$0	
Title Search(701)	\$1,000	\$0	\$1,000	\$1,000	
Appraisals(702)	\$0	\$0	\$0	\$0	
R/W Acquisitions(703)	\$0	\$2,000	\$2,000	\$2,000	
Survey(704)	\$0	\$0	\$0	\$0	
Construction(740)	\$0	\$0	\$0	\$242,000	
Construction Eng.(707)	\$0	\$0	\$0	\$0	
Utility Services(730)	\$0	\$0	\$0	\$0	
Material - Signal(524)	\$0	\$0	\$0	\$0	
Legal Fees(706)	\$0	\$0	\$0	\$0	
Total	\$1,000	\$2,000	\$3,000	\$245,000	
Project Revenue/ Rescheduled	\$0	\$0			



Right-of-Way Year(s)	2021
Construction Year(s)	2022
Sub-Projects	200062
Funding Type:	Standard
Total Outside Funding:	\$0

2020

300030

Design Year(s)

Project ID:

Floating Feather Rd Bridge #1513, 0.1 miles E/O Palmer Ln

Replace bridge #1513 over Foothill Ditch on Floating Feather Rd as part of ACHD's Bridge Maintenance Program. Project to be built in coordination with Palmer Ln Bridge #1009. In-house design.

Project Manage	Brian McCarthy	Commission District	3
Project #:		City of Project:	Е
GIS #:	M-MI215-07	School District:	WASD
Dua avamanina (i	in \$1,000a)		

Programming (in \$1,000s)

Funds

Phase	FY 2020	FY 2021	Total Budget	Total Project	
Concept Design(700)	\$0	\$0	\$0	\$0	
Professional Services(705)	\$0	\$0	\$0	\$0	
Title Search(701)	\$0	\$1,000	\$1,000	\$1,000	
Appraisals(702)	\$0	\$0	\$0	\$0	
R/W Acquisitions(703)	\$0	\$15,000	\$15,000	\$15,000	
Survey(704)	\$0	\$0	\$0	\$0	
Construction(740)	\$0	\$0	\$0	\$105,000	
Construction Eng.(707)	\$0	\$0	\$0	\$0	
Utility Services(730)	\$0	\$5,000	\$5,000	\$5,000	
Material - Signal(524)	\$0	\$0	\$0	\$0	
Legal Fees(706)	\$0	\$0	\$0	\$0	
Total	\$0	\$21,000	\$21,000	\$126,000	
Project Revenue/ Rescheduled Funds	\$0	\$0			

FLOATING FEATHER RD

Design Year(s)	2021
Right-of-Way Year(s)	2021
Construction Year(s)	2023
Sub-Projects	200031
Funding Type:	Standard
Total Outside Funding:	\$0

Gowen Rd Bridge #2173, 1.35 miles S/O Victory Rd

Replace bridge #2173 over the New York Canal on Gowen Rd as part of ACHD's Bridge Maintenance Program.

Project Manager	Chris Dayley	Commission District	1
Project #:		City of Project:	В
GIS #:	M-MA215-01	School District:	BSD

Programming (in \$1,000s)

rogramming (in \$1,0000)					
Phase	FY 2020	FY 2021	Total Budget	Total Project	
Concept Design(700)	\$0	\$0	\$0	\$0	
Professional Services(705)	\$10,000	\$0	\$10,000	\$247,000	
Title Search(701)	\$0	\$0	\$0	\$1,000	
Appraisals(702)	\$0	\$0	\$0	\$0	
R/W Acquisitions(703)	\$0	\$0	\$0	\$0	
Survey(704)	\$25,000	\$0	\$25,000	\$25,000	
Construction(740)	\$1,433,000	\$0	\$1,433,000	\$1,433,000	
Construction Eng.(707)	\$29,000	\$0	\$29,000	\$29,000	
Utility Services(730)	\$0	\$0	\$0	\$0	
Material - Signal(524)	\$0	\$0	\$0	\$0	
Legal Fees(706)	\$0	\$0	\$0	\$0	
Total	\$1,497,000	\$0	\$1,497,000	\$1,735,000	
Project Revenue/ Rescheduled	\$0	\$0			



2018	Design Year(s)
2019	Right-of-Way Year(s)
2020	Construction Year(s)
200008	Sub-Projects
Standard	Funding Type:
\$0	Total Outside Funding:

300004

Hanley PI Bridge #1056, 700' N/O Chaparral Rd

Replace bridge #1056 over Willow Creek on Hanley Pl as part of ACHD's Bridge Maintenance Program.

Project Manager	Joe Tate	Commission District	5
Project #:		City of Project:	Α
GIS #:	M-MA212-02	School District:	WASD
Drogramming (in	\$1,000°)		

Programming	(111 \$ 1,0008)
Dhaca	

Funds

Phase	FY 2020	FY 2021	Total Budget	Total Project
Concept Design(700)	\$0	\$0	\$0	\$0
Professional Services(705)	\$0	\$100,000	\$100,000	\$105,000
Title Search(701)	\$0	\$1,000	\$1,000	\$1,000
Appraisals(702)	\$0	\$0	\$0	\$4,000
R/W Acquisitions(703)	\$0	\$0	\$0	\$12,000
Survey(704)	\$0	\$0	\$0	\$0
Construction(740)	\$0	\$0	\$0	\$549,000
Construction Eng.(707)	\$0	\$0	\$0	\$16,000
Utility Services(730)	\$0	\$5,000	\$5,000	\$5,000
Material - Signal(524)	\$0	\$0	\$0	\$0
Legal Fees(706)	\$0	\$0	\$0	\$0
Total	\$0	\$106,000	\$106,000	\$692,000
Project Revenue/ Rescheduled Funds	\$0	\$0		



Design Year(s)	2021
Right-of-Way Year(s)	2022
Construction Year(s)	2023
Sub-Projects	200004
Funding Type:	Standard
Total Outside Funding:	\$0

Lena Ave Bridge #1509, 125' N/O Hickory Dr Replace bridge #1509 over the Zinger Lateral on Lena Ave as part of ACH

Replace bridge #1509 over the Zinger Lateral on Lena Ave as part of ACHD's Bridge Maintenance Program. In-house design.

Project Manager	Brian McCarthy	Commission District	5
Project #:		City of Project:	В
GIS #:	M-MI218-01	School District:	WASD

Programming (in \$1,000s)

1 Togramming (iii \$1,0003)							
Phase	FY 2020	FY 2021	Total Budget	Total Project			
Concept Design(700)	\$0	\$0	\$0	\$0			
Professional Services(705)	\$0	\$0	\$0	\$0			
Title Search(701)	\$0	\$1,000	\$1,000	\$1,000			
Appraisals(702)	\$0	\$0	\$0	\$0			
R/W Acquisitions(703)	\$0	\$0	\$0	\$2,000			
Survey(704)	\$0	\$0	\$0	\$0			
Construction(740)	\$0	\$0	\$0	\$261,000			
Construction Eng.(707)	\$0	\$0	\$0	\$8,000			
Utility Services(730)	\$0	\$5,000	\$5,000	\$5,000			
Material - Signal(524)	\$0	\$0	\$0	\$0			
Legal Fees(706)	\$0	\$0	\$0	\$0			
Total	\$0	\$6,000	\$6,000	\$277,000			
Project Revenue/ Rescheduled Funds	\$0	\$0					



Design Year(s)	2021
Right-of-Way Year(s)	2022
Construction Year(s)	2023
Sub-Projects	200060
Funding Type:	Standard
Total Outside Funding:	\$0

300047

Mallard Ave Bridge #1339, 650' W/O Parkcenter Blvd

Replace bridge #1339 over Loggers Creek on Mallard Ave as part of ACHD's Bridge Maintenance Program.

Project Manager	Chris Dayley	Commission District	2
Project #:		City of Project:	В
GIS #:	M-MI216-13	School District:	BSD

Programming (in \$1,000s)

r rogramming (mr \$1,0000)				
Phase	FY 2020	FY 2021	Total Budget	Total Project
Concept Design(700)	\$0	\$0	\$0	\$0
Professional Services(705)	\$0	\$94,000	\$94,000	\$99,000
Title Search(701)	\$0	\$1,000	\$1,000	\$1,000
Appraisals(702)	\$0	\$0	\$0	\$6,000
R/W Acquisitions(703)	\$0	\$0	\$0	\$15,000
Survey(704)	\$0	\$0	\$0	\$0
Construction(740)	\$0	\$0	\$0	\$629,000
Construction Eng.(707)	\$0	\$0	\$0	\$10,000
Utility Services(730)	\$0	\$3,000	\$3,000	\$13,000
Material - Signal(524)	\$0	\$0	\$0	\$0
Legal Fees(706)	\$0	\$0	\$0	\$0
Total	\$0	\$98,000	\$98,000	\$773,000
Project Revenue/ Rescheduled Funds	\$0	\$0		



Design Year(s)	2021
Right-of-Way Year(s)	2022
Construction Year(s)	2023
Sub-Projects	200048
Funding Type:	Standard
Total Outside Funding:	\$0

Munger Rd Bridge #1462, 5	50' S/O New Hope R	d				Project ID:	300048
Replace bridge #1462 over Maintenance Program.	Foothill Ditch on Mur	nger Rd as part	of ACHD's B	Bridge		NEW HOPE RD	
Project Manager	Dale Kuperus	Commission	District		2		
Project #:		City of Project	t:		S		
GIS #:	M-MI216-14	School Distri	ct:		WASD	1	
Programming (in \$1,000s)							/
Phase	FY 2020	FY 2021	Total Budg	get	Total Project		
Concept Design(700)	\$0	\$0		\$0	\$0	8	
Professional Services(705)	\$0	\$45,000	\$45,	,000	\$45,000	MUNG	/
Title Search(701)	\$0	\$1,000	\$1,	,000	\$1,000		_
Appraisals(702)	\$0	\$0		\$0	\$12,000		
R/W Acquisitions(703)	\$0	\$0		\$0	\$16,000	-	
Survey(704)	\$0	\$0		\$0	\$0	Design Year(s)	2021
Construction(740)	\$0	\$0		\$0	\$286,000	Right-of-Way Year(s)	2022
Construction Eng.(707)	\$0	\$0		\$0	\$5,000	Construction Year(s)	2024
Utility Services(730)	\$0	\$0		\$0	\$3,000	Sub-Projects	200049
Material - Signal(524)	\$0	\$0		\$0	\$0		
Legal Fees(706)	\$0	\$0		\$0	\$0		
Total	\$0	\$46,000	\$46,	,000	\$368,000	Funding Type:	Standard
Project Revenue/ Rescheduled Funds	\$0	\$0				Total Outside Funding:	\$0

Palmer Ln Bridge #1009,	N/O Floating Feather F	Project ID:	300022			
Replace bridge #1009 ove Maintenance Program. In Floating Feather Rd Bridg	-house design. Project	•	J	3		
Project Manager	Brian McCarthy	Commission	District	3	FLOATING FEATHER RD	
Project #:		City of Projec	t:	S		
GIS #:	M-MI214-15	School Distric	ct:	WASD		
Programming (in \$1,000s)					FLOATING FEATHER RD
Phase	FY 2020	FY 2021	Total Budget	Total Project		
Concept Design(700)	\$0	\$0	\$0	\$0		45
Professional Services(705)	\$0	\$0	\$0	\$0	PALMER LN	
Title Search(701)	\$0	\$1,000	\$1,000	\$1,000	PALM	
Appraisals(702)	\$0	\$0	\$0	\$0		
R/W Acquisitions(703)	\$0	\$0	\$0	\$2,000		
Survey(704)	\$0	\$0	\$0	\$0	Design Year(s)	2021
Construction(740)	\$0	\$0	\$0	\$106,000	Right-of-Way Year(s)	2022
Construction Eng.(707)	\$0	\$0	\$0	\$0	Construction Year(s)	2023
Utility Services(730)	\$0	\$5,000	\$5,000	\$5,000	Sub-Projects	200023
Material - Signal(524)	\$0	\$0	\$0	\$0		
Legal Fees(706)	\$0	\$0	\$0	\$0		
Total	\$0	\$6,000	\$6,000	\$114,000	Funding Type:	Standard
Project Revenue/ Reschedule Funds	d \$0	\$0			Total Outside Funding:	\$0

Shamrock Ave Bridge #1424, 0.1 miles N/O Fairview Ave	
Replace bridge #1424 over the South Slough on Shamrock Ave as part of ACH Maintenance Program.	HD's Bridge

Project Manage	r Joe Tate	Commission District	2
Project #:		City of Project:	В
GIS #:	M-MI215-09	School District:	WASD
Programming (i	n \$1 000s)		

Programming (in \$1,000s)							
Phase	FY 2020	FY 2021	Total Budget	Total Project			
Concept Design(700)	\$0	\$0	\$0	\$0			
Professional Services(705)	\$5,000	\$0	\$5,000	\$25,000			
Title Search(701)	\$0	\$0	\$0	\$0			
Appraisals(702)	\$8,000	\$0	\$8,000	\$8,000			
R/W Acquisitions(703)	\$29,000	\$0	\$29,000	\$29,000			
Survey(704)	\$0	\$0	\$0	\$0			
Construction(740)	\$0	\$159,000	\$159,000	\$159,000			
Construction Eng.(707)	\$0	\$4,000	\$4,000	\$4,000			
Utility Services(730)	\$0	\$0	\$0	\$0			
Material - Signal(524)	\$0	\$0	\$0	\$0			



Right-of-Way Year(s)	2020
Construction Year(s)	2021
Sub-Projects	200033
Funding Type:	Standard
Total Outside Funding:	\$0

300065

Project ID:

Shoup Ave Bridge #1404, 0.25 miles W/O Maple Grove Rd

Legal Fees(706)

Project Revenue/ Rescheduled

Total

Funds

Replace bridge #1404 over the Farmers Lateral on Shoup Ave as part of ACHD's Bridge Maintenance Program.

\$0

\$0

\$42,000

\$0

\$0

\$163,000

\$0

\$205,000

\$0

\$225,000

Project Manager	Cody Homan	Commission District	2
Project #:		City of Project:	В
GIS #:	M-MI218-11	School District:	BSD
Programming (in \$1,000s)			

Programming (in \$1,000s)				
Phase	FY 2020	FY 2021	Total Budget	Total Project
Concept Design(700)	\$0	\$0	\$0	\$0
Professional Services(705)	\$0	\$58,000	\$58,000	\$58,000
Title Search(701)	\$0	\$1,000	\$1,000	\$1,000
Appraisals(702)	\$0	\$0	\$0	\$0
R/W Acquisitions(703)	\$0	\$0	\$0	\$2,000
Survey(704)	\$0	\$0	\$0	\$0
Construction(740)	\$0	\$0	\$0	\$227,000
Construction Eng.(707)	\$0	\$0	\$0	\$15,000
Utility Services(730)	\$0	\$0	\$0	\$3,000
Material - Signal(524)	\$0	\$0	\$0	\$0
Legal Fees(706)	\$0	\$0	\$0	\$0
Total	\$0	\$59,000	\$59,000	\$306,000
Project Revenue/ Rescheduled	\$0	\$0		



Design Year(s)	2021
Right-of-Way Year(s)	2022
Construction Year(s)	2023
Sub-Projects	200066
Funding Type:	Standard
Total Outside Funding:	\$0

Star Rd Bridge #1093, 0.25 miles S/O McMillan Rd

Replace bridge #1093 over Lawrence Kennedy Canal on Star Rd as part of ACHD's Bridge Maintenance Program.

Project Manager	Cody Homan	Commission District	5
Project #:		City of Project:	Α
GIS #:	M-MI215-08	School District:	WASD

Programming (in \$1,000s)

Project Revenue/ Rescheduled

Funds

Phase	FY 2020	FY 2021	Total Budget	Total Project
Concept Design(700)	\$0	\$0	\$0	\$0
Professional Services(705)	\$0	\$50,000	\$50,000	\$50,000
Title Search(701)	\$0	\$1,000	\$1,000	\$1,000
Appraisals(702)	\$0	\$0	\$0	\$0
R/W Acquisitions(703)	\$0	\$0	\$0	\$2,000
Survey(704)	\$0	\$0	\$0	\$0
Construction(740)	\$0	\$0	\$0	\$122,000
Construction Eng.(707)	\$0	\$0	\$0	\$15,000
Utility Services(730)	\$0	\$0	\$0	\$2,000
Material - Signal(524)	\$0	\$0	\$0	\$0
Legal Fees(706)	\$0	\$0	\$0	\$0
Total	\$0	\$51,000	\$51,000	\$192,000

\$0

\$0



Project ID:

300031

Design Year(s)	2021
Right-of-Way Year(s)	2022
Construction Year(s)	2023
Sub-Projects	200032
Funding Type:	Standard
Total Outside Funding:	\$0